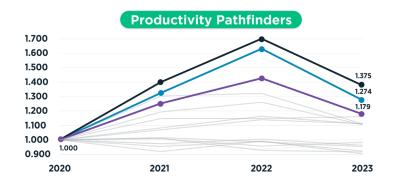


Industrial Productivity Index & Pathfinder Results by Industry - 2024 Food & Beverage





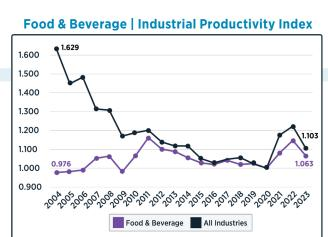
	Pro	Archer-Daniels Midland Co				
Rank	Company	2017-2020 Productivity Growth	2020-2023 Productivity Growth	Performance Compared to Peers (2020-2023)	Bunge Global SA Coca-Cola Co Conagra Brands Inc Danone SA	
1	DIAGEO	6%	37%	30%	General Mills Inc JM Smucker Co McCormick & Co Inc	
2	Constellation Brands	8%	27%	20%	Mondelez International Inc Pepsi Co Inc	
3	Heineken	1%	18%	11%	The Kraft Heinz Co WK Kellogg Co	

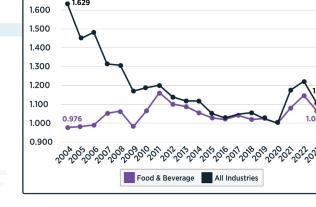
Rank	Company	2017-2020 Productivity Growth	2020-2023 Productivity Growth	Performance Compared to Peers (2017-2023)	Campbell Soup Co Hormel Foods Corp International Flavors & Fragrances Inc JBS SA Keurig Dr Pepper Inc Pilgrims Pride Corp Sensient Technologies Corp The Hershey Co Tyson Foods Inc
1	ABInBev</td <td>-5%</td> <td>12%</td> <td>11%</td>	-5%	12%	11%	
2	The Carlos Andersons	-11%	10%	7%	
3	N Ingredion	-7%	6%	5%	

C LNS Research

PATHFINDERS

Top 3 by Industry





C LNS Research PRODUCTIVITY Top 3 by Industry

Source: LNS Research Pathfinders 2024 Research